114FDC standard drive pumps

FEATURES

- · Small size, compact and robust design
- Trouble-free continuous tube loading in seconds
- Reliable performance without any operator adjustments
- · Automatic tube stretch for high accuracy and repetitive flow
- · Safe and closed with visible rotor movement
- Spring-loaded operation for good pressure control
- · Four roller pumphead, low pulsation
- Pumphead accepts seven bore sizes of tubing for flows up to 170ml/min
- · High efficiency coreless motor design
- Smooth, cog-free operation

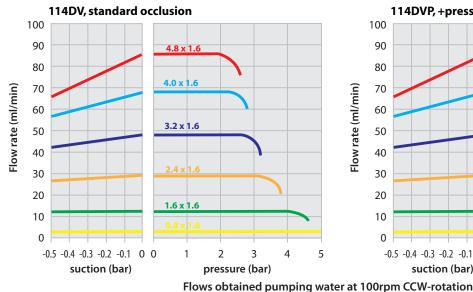
Watson-Marlow. Innovation in Full Flow

PERFORMANCE

Flow rates (ml/min) Tubing 1.6mm wall

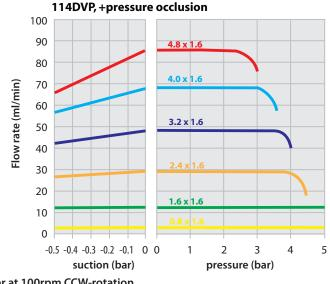
| Tube bore | Speed (rpm) | | | |
|-----------|-------------|------|------|-----|
| (mm) | (ml/rev) | 30 | 100 | 200 |
| 0.5 | 0.02 | 0.7 | 2.2 | 4.6 |
| 0.8 | 0.04 | 1.3 | 4.3 | 8.6 |
| 1.6 | 0.14 | 4.2 | 14 | 28 |
| 2.4 | 0.29 | 8.7 | 29 | 58 |
| 3.2 | 0.47 | 14 | 47.5 | 95 |
| 4.0 | 0.67 | 20 | 67 | 135 |
| 4.8 | 0.85 | 25.5 | 85 | 170 |

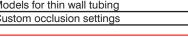
Pressure and flow performance




Custom options Drives Encoder, 3 pulses per motor revolution (only 12V) Alternative speeds available Lower speed gear reductions EMI noise reduction filter Pumphead No visible rotation - covered holes Logic off switch and rotation sensor Custom colors Logo less front Models for thin wall tubing Custom occlusion settings

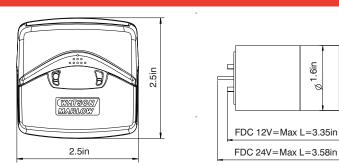
If you do not find exactly what you are looking for in this datasheet, we will make you a custom solution.











SPECIFICATIONS

| Pump type | Single ch | ingle channel peristaltic pumphead | | |
|---------------------------|---|---|--|--|
| Tubing | 1.6mm wall, continuous tubing | | | |
| Recommended use | Continuous or intermittent applications | | | |
| Operation | CW and CCW | | | |
| Approximate motor life | Up to 500 | Up to 5000 hours | | |
| Supply voltage | 12-15VD | C, 24-30VDC | | |
| Power consumption | 5 watts | | | |
| Brushes | Silver palladium precious metal | | | |
| Speed control | PWM or voltage control | | | |
| Gearbox | Spur; 100 | Spur; 100:1, 30:1, 15:1 | | |
| Operating temperature | | 4 to 113°F Please consider the tubing temperature ange. Refer to www.wmpg.com | | |
| Weight | 14oz/.88 | b | | |
| | | | | |
| 114DV standard pumphead | | Optimized for tube life | | |
| 114DVP +pressure pumphead | | Optimized for pressure performance | | |

MATERIALS OF CONSTRUCTION

1.65in

| Component | Material | | |
|---------------|-------------------------------|--|--|
| Housing | IXEF PEI, Grilamid PA12 | | |
| Rotor | IXEF PEI | | |
| Rollers | PTFE filled PBT | | |
| Bearings | Stainless steel ball bearings | | |
| Shafts | Stainless steel | | |
| Springs | Stainless steel | | |
| Adapter plate | IXEF PEI | | |

ORDER INFORMATION

| Product codes | | | | |
|---------------|--------|---------------------|--------------|---------------|
| Description | Supply | Nominal speed (rpm) | with 114DV | with 114DVP |
| | 12 VDC | 30 | 010.5DE0.00A | 010.5DE0.P0A1 |
| | 24 VDC | 30 | 010.5EE0.00A | 010.5EE0.P0A |
| 114FDC drive | 12 VDC | 100 | 010.5DP0.00A | 010.5DP0.P0A |
| | 24 VDC | 100 | 010.5EP0.00A | 010.5EP0.P0A |
| | 12 VDC | 200 | 010.5DS0.00A | 010.5DS0.P0A |
| | 24 VDC | 200 | 010.5ES0.00A | 010.5ES0.P0A |

| e ordering code | s for 114DV and 114DV | /P pumpheads | | | |
|-----------------|-----------------------|---------------------------|------------------------------|---------------------------|--------------|
| Bore/wall | Pumpsil | Marprene | Bioprene | STA-PURE [®] PFL | PVC* |
| 0.5/1.6mm | 913.A005.016 | 902.0005.016 | 903.0005.016 | | |
| 0.8/1.6mm | 913.A008.016 | 902.0008.016 | 903.0008.016 | | |
| 1.6/1.6mm | 913.A016.016 | 902.0016.016 | 903.0016.016 | 965.0016.016 | 950.0016.016 |
| 2.4/1.6mm | 913.A024.016 | 902.0024.016 | 903.0024.016 | | |
| 3.2/1.6mm | 913.A032.016 | 902.0032.016 | 903.0032.016 | 965.0032.016 | 950.0032.016 |
| 4.0/1.6mm | | | 903.0040.016 | | 950.0040.016 |
| 4.8/1.6mm | 913.A048.016 | 902.0048.016 | 903.0048.016 | 965.0048.016 | 950.0048.016 |
| Bore/wall | Neoprene* | STA-PURE [®] PCS | GORE [®] Style 400* | | |
| 0.5/1.6mm | | | | | |
| 0.8/1.6mm | 920.0008.016 | | | | |
| 1.6/1.6mm | 920.0016.016 | 960.0016.016 | | | |
| 2.4/1.6mm | | | | | |
| 3.2/1.6mm | 920.0032.016 | 960.0032.016 | 964.0032.016 | | |
| 012/11011111 | | | | | |
| 4.0/1.6mm | | | | | |

All flow rates shown were obtained pumping water at 20C (68F) with zero suction and delivery heads. Watson-Marlow, Bioprene, Pumpsil and Marprene are trademarks of Watson-Marlow Limited. Disclaimer: The information contained in this document is believed to be correct but Watson-Marlow Limited accepts no liability for any errors it contains, and reserves the right to alter specifications without notice. LoadSure is a trademark of Watson-Marlow Limited. STA-PURE® Series PFL, STA-PURE® Series PCS and GORE® Style 400 are registered trademarks of W.L Gore & Associates Inc.Please state the product code when ordering pumps and tubing.



Watson-Marlow Pumps Group Watson-Marlow...Innovation in Full Flow