



Series 275

ANALOG, RS485 AND DEVICENET[™] MODULES

The MKS Mini-Convectron[®] Module combines the high precision convection enhanced Pirani gauge with electronics to provide a compact, convenient, reliable, and cost-saving solution for vacuum measurement from atmosphere to 10⁻⁴ Torr. With over 35 years of successful field installations, the Convectron[®] gauge has become an industry standard. It is a unique variation of thermal conductivity gauges where pressure measurement is based on the rate of heat loss from a sensor wire. Unlike traditional thermocouple and Pirani gauges that use only conductive heat loss, Convectron gauges take advantage of heat loss due to convection at higher pressures. This extends the range of accurate, repeatable measurement to atmosphere. Modules are available with analog output, RS485 interface, and DeviceNet interface.

Features & Benefits

- Wide range pressure measurement from atmosphere to 10⁻⁴ Torr (10⁻⁴ mbar, 10⁻² Pa)
- Individually calibrated gauges assure highest measurement performance
- Compact, rugged, RF and noise-immune module is CE compliant
- Available with set point relays for safety interlocking
- Optional local display aids setup and diagnostics

mks

- Digital interface versions for use with computer controlled systems
- DeviceNet digital interface facilitates
 easy system integration
- All functions programmable through RS485 or DeviceNet interfaces

Description

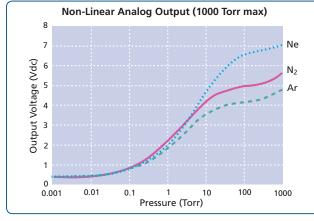
- Wide Measurement Range: Allows vacuum system performance to be monitored continuously from atmosphere to 10⁻⁴ Torr (10⁻⁴ mbar, 10⁻² Pa).
- Individual Calibration: Assures the highest level of accuracy and gauge-to-gauge reproducibility.
- All-Metal Package: Provides a high level of immunity to RF and noise and is CE compliant.
- **Programmable Process Set Points:** Relay contacts are available on most versions to control other vacuum equipment and provide safety interlocking.
- **Digital Display Version:** Provides an easy-to-read, 3-digit green LED display that automatically adjusts between two ranges (Torr and mTorr or kPa and Pa).
- **Digital Interface Version:** Provides RS485 or DeviceNet interface for easy compatibility with computer controlled processes.
- Low Power Requirements: System integration is easy using standard low voltage DC power sources.
- **Replaceable Gauge:** Gauge can be quickly and easily replaced using only a screwdriver.




Display Side (Analog shown)



Parameter Adjustment Side (DeviceNet shown)





Parameter Adjustment Side (RS485 shown)

Analog Output

Specifications

Measuring Range for Air and N₂ See Notes (1), (2)

Torr 1x10⁻⁴ to 1000 1x10⁻⁴ to 1300 See Note (2) mbar Ра 1x10⁻² Pa to 130 kPa Step Size at Minimum Pressure 1x10⁻⁴ Torr, 1x10⁻⁴ mbar, 1x10⁻² Pa **Mounting Position** Horizontal preferred **Power Required DeviceNet** 11 to 26 VDC, 0.5 A at 11 VDC, 2.5 W max Analog 11.5 to 26.5 VDC, 0.1 A at 11.5 VDC, 1.6 W max, 1.8 max (with display) RS485 11.5 to 26.5 VDC, 0.12 A at 11.5 VDC, 2 W max Weight 340 gm (12oz) with 1/8 NPT fitting **Operating Temperature** 0°C to 40°C ambient, non-condensing **Non-Operating Temperature** -40°C to 70°C **Case Material** Aluminum extrusion Compliance EN61326-1 EN61010-1 2011/65/EU Enclosure Aluminum IP20 rating 3-digit green LED, automatic ranging See Note (3) **Display (optional)** Resolution Least significant digit on each range Set Point Relays 0, 1 or 2 Configuration Single-pole, double-throw (SPDT) Contact Rating 1 A at 30 VDC resistive, AC non-inductive Adjustments Value, direction, and hysteresis through software Range 1x10⁻³ to 1000 Torr, 1x10⁻³ to 1300 mbar, 1x10⁻¹ Pa to 130 kPa Resolution 2 significant digits **Analog Output** 0.375 to 5.659 VDC for 0 to 1000 Torr of N₂, non-linear **RS485 Digital Interface** RS485, 2 set point relays Vacuum and atmosphere calibration, set points (value, direction and hysteresis) Parameters Adjustable Baud Rates 300-115.2K, 19200 Baud (default value) Data Format ASCII, 8 data bits, one stop bit, no parity, no handshake (default values) Resolution Least significant digit on each range **DeviceNet Interface** Parameters Adjustable Vacuum and atmosphere calibrations, set points Vacuum/pressure gauge device **Device Type** Messaging Polled I/O and explicit Address 0 to 63, selected by using the Low and High address switches **Baud Rates** 125K, 250K, or 500K, switch selectable Connector 5-pin Micro Connectors 9 or 15-pin subminiature-D male, high density 5-pin Micro DeviceNet **Convectron Gauge** Sensor Materials Gold-plated tungsten or Platinum Other Materials Exposed to Gas 304 stainless steel, borosilicate glass, Kovar®, alumina, NiFe alloy, polyimide Internal Volume 40 cc (2.5 cu. in) Gauge Bakeout Temperature 150°C maximum, non-operating, with electronics removed

Notes:

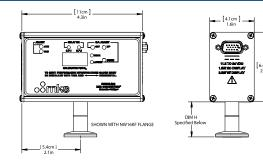
⁽¹⁾Measurements will change with different gases and mixtures. Correction curves for common gases are provided in the instruction manual.

(2) For units calibrated in mbar, the output signal continues up to the Full Scale of 1300 mbar, but the digital display does not display past 999 mbar.

⁽³⁾ Convectron Gauges are not intended for use with flammable or explosive gases.



Ordering Information



Dim. H
2.2 (0.9)
3.0 (1.2)
3.9 (1.5)
3.8 (1.5)
3.8 (1.5)
3.1 (1.2)
3.1 (1.2)
3.7 (1.5)

Dimensional Drawing - all versions

Note: Unless otherwise specified, dimensions are nominal values in centimeters (inches referenced).

Ordering Code Example: 275600-0-GD-T	Code	Configuration
Model Type		
Series 275 Module	275	275
Display		
Without display	4	6
With display	6	U
nterface		
Analog	00	00
RS485	10	
DeviceNet	20	
Relay Set Points		
No Relay Set Points (analog w/o display)	0	
1 Relay Set Point (analog only)	1	0
2 Relay Set Points	2	
Filaments		
Gold-Plated Tungsten	G	G
Platinum	Р	G
Flange/Fitting		
NW16KF	D	
NW25KF	E	
1.33 inch (NW16CF) ConFlat-type	F	D
2.75 inch (NW35CF) ConFlat-type	G	
NW40KF	K	
1/8 inch NPT / 1/2 inch tubulation	Р	
1/4 inch VCR-type female	Q	
1/2 inch VCR-type female	R	
Measurement Units		
Torr	Т	
mbar	M	Т
Pa	Р	

• mks

Series 275 Analog_RS485_DNet - 6/17 © 2017 MKS Instruments, Inc. All rights reserved.

MKS Instruments, Inc. Global Headquarters

2 Tech Drive, Suite 201 Andover, MA 01810

Tel: 978.645.5500 Tel: 800.227.8766 (in USA) Web: www.mksinst.com Pressure & Vacuum Measurement Solutions 6450 Dry Creek Parkway

MKS Instruments, Inc.

Longmont, CO 80503 Tel: 303.652.4400

MKS products provided subject to the US Export Regulations. Diversion or transfer contrary to US law is prohibited. Specifications are subject to change without notice.

Granville-Philips®, Mini-Convectron® and Convectron® are registered trademarks, and mksinst[™] is a trademark of MKS Instruments, Inc. DeviceNet[™] is a trademark of Open DeviceNet Vendor Association. Kovar® is a registered trademark of Carpenter Technology Corporation. ConFlat® is a registered trademark of Varian Associates. VCR[®] is a registered trademark of Swagelok Marketing Co., Solon, OH.