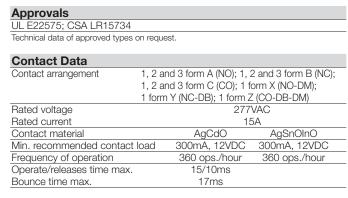


KUMP Series Panel Plug-in Relay

- 15 amp rating
- Contact arrangements 1-3 form A, 1-3 form B, 1-3 form C, 1 form X, 1 form Y, 1 form Z
- Open or enclosed
- Plain or bracket mount dust covers
- Optional indicator lamp and push-to-test button
- Several termination and mounting styles



Hospital beds, semiconductor wafer equipment, boom/bucket lifts.



C_{α}	ntact	ratio	200

Type	Load		Cycles
UL 508			
AgCdO			
_	15A, 277VAC		
	1/2HP, 120VAC		
	10A, 240VAC		
	10A, 32VDC		
	5FLA, 15LRA, 250VAC		
	5A, 120VAC, tungsten		
	0.5A, 250VAC		
	0.5A, 125VDC		
	10FLA, 40LRA, 125VAC		
	3A, 600VAC		
	1/2HP, 480VAC		
	1/2HP, 600VAC		
	1HP, 480VAC, 3 phase		
AgSnOlnO	•		
-	15A, 277VAC, pf = 0.8		15x10 ³
	10A, 277VAC, pf = 0.8		100x10 ³
Mechanical endurance		10x10 ⁶ ops.	

Coil Data						
Coil voltage range			5 to 110VDC			
			6 to 240VAC			
Coil insulation system according UL			Class B			
Coil vers	sions, DC coil					
Coil	Rated	Operate	Coil	Rated coil		
code	voltage	voltage	resistance	power		
	VDC	VDC	Ω±10%	W		
5	5	3.75	21	1.2		
6	6	4.5	32.1	1.125		
12	12	9.0	120	1.2		
24	24	18.0	472	1.25		
48	48	36.0	1800	1.3		
110	110	82.5	10000	1.25		

All figures are given for coil without preenergization, at ambient temperature +23°C.









Coil vers	sions, AC coil			
Coil	Rated	Operate	Coil	Rated coil
code	voltage	voltage	resistance	power
	VAC	VAC	Ω±15%	VA
6	6	5.1	4.2	2.8
12	12	10.2	18	2.8
24	24	20.4	72	2.8
120	120	102.0	1700	2.9
240	240	204.0	7200	2.9

All figures are given for coil without preenergization, at ambient temperature +23°C

Insulation Data	
Initial dielectric strength	
between open contacts	1200V _{rms}
between contact and coil	2200V _{ms}
between adjacent contacts	2200V _{ms}
Initial insulation resistance	*****
between insulated elements	100MΩ, 500VDC

between insulated elements	100MΩ, 500VDC
Other Data	

Material compliance: EU RoHS/ELV, China RoHS, REACH, Halogen content refer to the Product Compliance Support Center at www.te.com/customersupport/rohssupportcenter

Ambient temperature

Enclosed relays: -45°C to 70°C DC coil Open relays: 15°C higher maximum AC coil Enclosed relays, 3 pole: -45°C to +45°C Enclosed relays, 1 and 2 pole: -45°C to +55°C

Open relays: 15°C higher maximum

Category of environmental protection

IEC 61810 RT0 - open relay; RTI - dust protected

Terminal type Quick connects (QC), .187, .205 or .250:

PCB-THT

Terminal retention, push force

Accessories

QC .205 17 lbs for 3s QC .187, QC .250, PCB 25 lbs for 3s 85g Weight Packaging/unit trav/25 pcs., box/150pcs

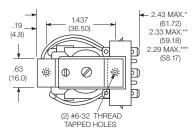
For details see datasheet		Sockets and Accessories, KUP Relays
Product Code	Description	
27E893	DIN socket (use 20	OC318 clip)
27E121	Track mount sock	et (use 20C314 clips)
27E043	Chassis mount/so	lder eyelet socket (use 20C254 clip)
27E046	Chassis mount/PC	CB socket (use 20C254 clip)
27E067	Chassis mount/qu	ick connect socket (use 20C254 clip)
27E396	Snap-in/quick con	nect socket (use 20C254 clip)

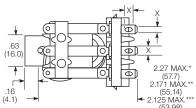


KUMP Series Panel Plug-in Relay (Continued)

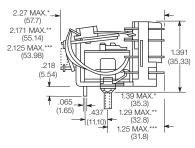
Dimensions

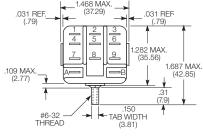
KUM bracket type





KUM stud type





Seated Heights For KUM (open) Relays

1.391" (35.33mm) for #6-32 stud with .218" (5.54mm) locating tab.

1.52" (38.6mm) for bracket with 2-#6 32 tapped holes.

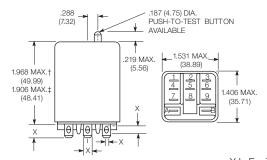
1.282" (32.56mm) for #6-32 tapped core with .125" (3.18mm) or .218" (5.54mm) locating tab.

2.046" (51.97mm) for relay with printed circuit terminals.

STUD TYPE also available with .125" (3.18mm) tab, as well as without stud and locating tab. Models without stud have core tapped #6-32 THREAD, .25" (6.4mm) minimum depth.

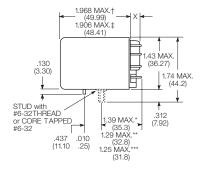
- *Dimensions with .250" (6.35mm) terminals.
- ** Dimensions with .110" (2.79mm) or .205"(5.21mm) terminals.
- *** Dimensions with .187" (4.75mm) terminals.

KUMP plain case

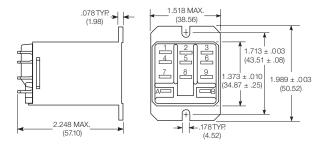


X Is For Terminal Dimensions. See Teminal Drawings.

KUMP core / stud mount case

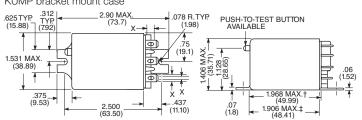


KUMP top flange case

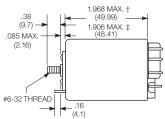


- † Dimensions with .250" (6.35mm) terminals.
- ‡ Dimensions with .187" (4.75mm and .205" 5.21mm) terminals.
- *Dimensions with .250" (6.35mm) terminals.
- ** Dimensions with .110" (2.79mm) or .205"(5.21mm) terminals.
- *** Dimensions with .187" (4.75mm) terminals.

KUMP bracket mount case



KUMP stud on end case



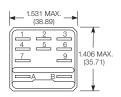


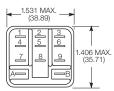
KUMP Series Panel Plug-in Relay (Continued)

Relay front diagrams

Models with 6.35mm (.250) QC terminals

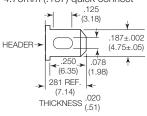
Models with all other terminals

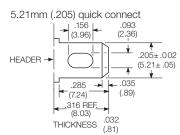


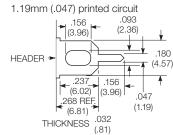


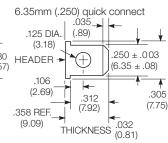
Terminal dimensions

4.75mm (.187) quick connect









Terminal assignment

1 form Z

1 form X (delete 1 & 3)



1 form C

1 form A (delete 2)



2 form C

2 form A (delete 1 & 3)



3 form C

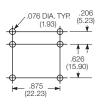
3 form A (delete 1, 2 & 3)



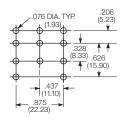
PCB layout

Bottom view on solder pins

1 form Z version (Omit unnecessry holes for form X and Y types)

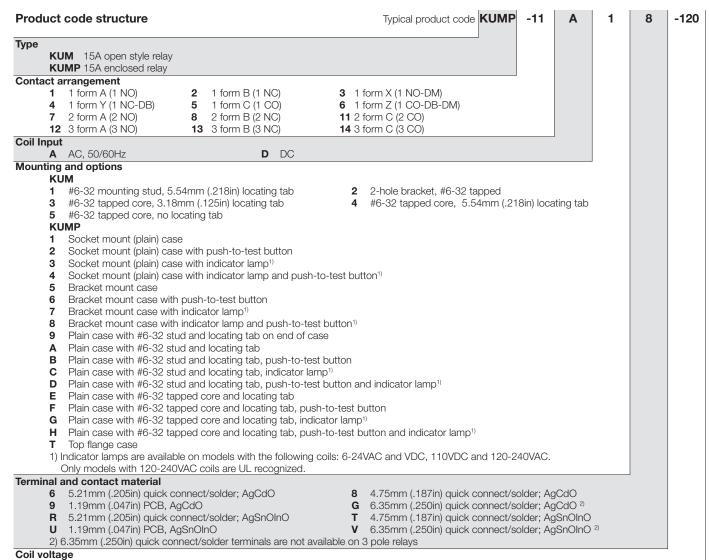


3 pole version (Omit unnecessry holes for form A and 2 pole types)





KUMP Series Panel Plug-in Relay (Continued)



Coil	CO

Coil code: please refer to coil versions table

Product Code	Arrangement	Material	Coil	Terminals	Mounting	Part Number
KUMP-11A18-24	2 form C; 2 CO	AgCdO	24 VAC	4.75mm (.187in) QC	Socket mount, plain case	6-1393116-3
KUMP-11A18-120			120 VAC			6-1393116-2
KUMP-11A18-240			240 VAC			6-1393116-4
KUMP-11D18-12			12 VDC			7-1393116-1
KUMP-11D18-24			24 VDC			7-1393116-2
KUMP-11D18-110			110 VDC			7-1393116-0
KUMP-14A18-24	3 form C, 3 CO		24 VAC			8-1393116-5
KUMP-14A18-120			120 VAC			8-1393116-4
KUMP-14D18-12			12 VDC			9-1393116-0
KUMP-14D18-24			24 VDC			9-1393116-1

Mouser Electronics

Authorized Distributor

Click to View Pricing, Inventory, Delivery & Lifecycle Information:

TE Connectivity: KUMP-11A18-120