

Neo-Dyn[®] Series 132T Temperature Switch/Internal Adjustment

Compact, adjustable, direct mount temperature switch featuring the efficient Nega-Rate® Belleville disc spring for set point stability and vibration resistance. Available with all stainless steel exterior and interior construction together with a hermetically sealed, explosion-proof electrical assembly. Ideally suited for applications involving hazardous and corrosive medias or environments.

Operating Temperature Data								
Adjustable Range	Adjustable Set Point Range		Deadband [†] (approx) Bottom/Top		Proof Temperature			
	Increasing °F	Decreasing °F	۰F	∘c	۰F	∘C		
В	-50 to +30	-69 to +26	19/4	11 / 2	250	121		
D	+30 to +125	+7 to +121	23/4	13 / 2	300	149		
F	+95 to +200	+70 to +196	25/4	14 / 2	400	204		
Н	+115 to +230	+89 to +224	26/6	14 / 3	400	204		
J	+175 to +300	+146 to +294	29/6	16 / 3	500	260		
L	+260 to +360	+236 to +356	24/4	13 / 2	500	260		
N	+290 to +395	+263 to +391	27/4	15 / 2	500	260		

[†]Deadband decreases as the adjustable set point is increased. For narrow deadband select set point in upper half of adjustable range.

Standard Specifications

Electrical

Snap action electrical switch assembly listed by Underwriters' Laboratories, Inc., Factory Mutual and CSA International

Electrical Connection

1/2 NPT male conduit connection with PVC insulated 18 AWG, 18" long leads

Process Connection

1/2 NPT Male Direct mount

System Pressure

1500 psig maximum

Proof Pressure

2250 psig

Adjustment

Internal, slotted adjustment nut with range scale

Temperature Range

Ambient: -40° F to $+180^{\circ}$ F $(-40^{\circ}$ C to $+82^{\circ}$ C)

See Electrical Assembly specification sheet for Temperature Class Ratings.



Ordering Sequence — Select desired option for each category

OPTIONS

Wetted Material

4 300 Series stainless steel port and probe assembly, Teflon seal

Adjustable Range

В	-69°F dec. to	+30°F inc.	(-56°C dec. to	-1°C inc.)
D	+7°F dec. to	+125°F inc.	(-14°C dec. to	52°C inc.)
F	+70°F dec. to	+200°F inc.	(21°C dec. to	93°C inc.)
Н	+89°F dec. to	+230°F inc.	(32°C dec. to	110°C inc.)
J	+146°F dec. to	+300°F inc.	(63°C dec. to	149°C inc.)
L	+236°F dec. to	+360°F inc.	(113°C dec. to	182°C inc.)
N	+263°F dec. to	+395°F inc.	(128°C dec. to	202°C inc.)

Electrical Form

 ${f C}$ 11 amp, 1/4 hp at 125 or 250 VAC; 5 amp resistive, 3 amp inductive at 28 VDC;

.5 amp resistive at 125 VDC

C 11 amp, 1/4 hp at 125 or 250 VAC; 5 amp resistive, 3 amp inductive at 28 VDC;

.5 amp resistive at 125 VDC

Enclosure

Explosion proof, hermetically-sealed electrical assembly, EX d IIC.

Part Numbers 057-0770 & 057-0772 (Form C) and 057-0771 & 057-0773 (Form CC). Agency listings include **Underwriters Laboratories, Inc., CSA International, Factory Mutual**, and **Inmetro**. Division 1 and 2, Class I, Groups A, B, C, and D; Class II, Groups E, F, and G.

NEMA 4X, 7, and 9; IP66. Leads are factory sealed and Temperature Switches are Dual Seal Certified.

Miscellaneous

A Epoxy paint exterior — extra protection for severe environments

H 316 stainless steel body

I 3/4 NPT conduit box with terminal strip (Groups C & D only, not available with N option)

J Annealed stainless steel port screws for H₂S environments

M Gold electrical contacts for extremely low current applications

N ATEX and IECEx with CE Mark

R 72" Electrical free leads

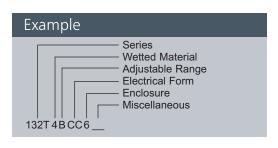
Special (Consult representative or factory)

Thermowells

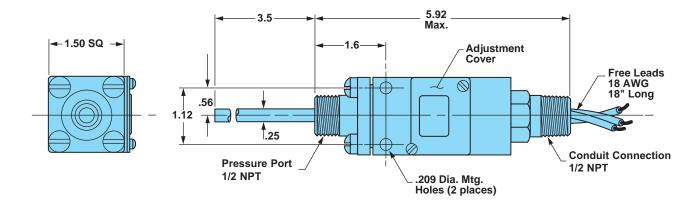
Non-catalog adjustable range and/or set point and deadband

Ordering Procedure

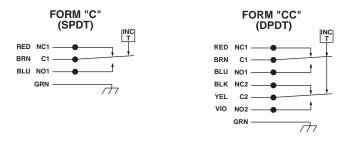
- When factory presetting is desired, stipulate set point, increasing or decreasing
- Insert available option letter designation as required



Envelope Dimensions



Electrical Form



Basic Principles of Design

