

TEK-BAR 3120B Smart Gauge Pressure Transmitter





Introduction

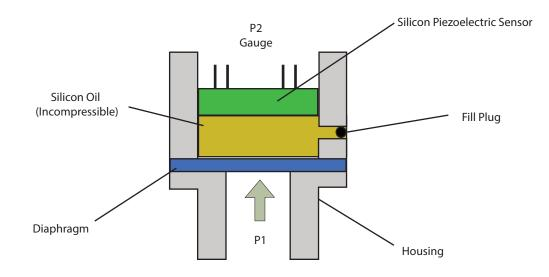
Tek-Bar 3120B Smart Gauge Pressure Transmitter uses the world's advance silicon pressure sensor technology and state of the art encapsulation technology. This is a high performance pressure transmitter with HART communication protocol and is used to measure gauge pressure. It is used to measure liquid, gas, or steam flow as well as liquid level and density of medium. It has a high accuracy of up to 0.075% of URL and has IP66 water-proof protection.

Measuring Principle

The Tek-Bar 3120B works on the principle of mono silicon technology. The pressure sensor of the transmitter is located on the top of the metal body, away from the service fluid. This enables mechanical and thermal isolation of the sensor from the fluid in service.

When pressure is applied on the diaphragm and the silicon piezoelectric sensor, they become stressed and undergo a change in voltage resistance. This change in resistance is directly proportional to the applied pressure, which is transferred to the transmitter body using lead wires.

Built on semiconductor technology, the resistance change (piezoelectric effect) is notably higher than exhibited in standard strain gauges. Therefore, the sensitivity of mono-crystalline sensors is higher than the sensitivity of most other types.



Benefits

- Digital communication HART protocol
- High accuracy up to ±0.075%
- Various Output: 4-20 mA, digital signals
- Multiple temperature and linearity compensation to improve accuracy
- Fully-sealed and fully isolated silicon pressure sensor
- Superior stainless steel process flange
- Dual diaphragm overload protection, can easily cope with overload tests
- 355° rotation display module

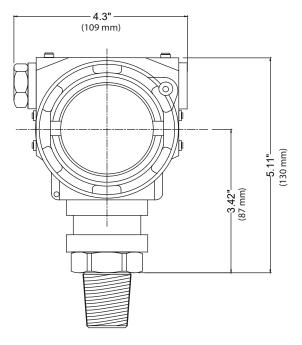


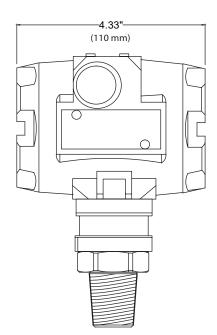
Applications

- Water and Waste Water Industry
- Pulp and Paper Industry
- Food Processing Industry

Dimensional Drawing

Drawing and dimension with display





Specifications

Pressure Type	Gauge pressure			
Measuring Range	5.8 psig to 5800 psig			
Output Signal	4-20mA with HART			
Reference Accuracy	±0.075% of F.S.			
Stability	±0.2% URL/ 5 years			
Weight	About 3.43 lb (without mounting brackets and process connection			
	accessory)			
Insulation Resistance	≥20 M Ω at 100 VDC			
Mounting Position Effect	Apply to any position. Max value lower than 1.6 w.c. (400 Pa) can be			
	corrected by zero clearing function			
Testing Standard	IEC60770			



Damping Time

Damping time of amplifier	0-100 s adjustable
Diaphragm capsule (isolated diaphragm	≤0.2 s
and silicon oil filling) damping time	
Start-up after power off	≤6 s
Normal services after data recovery	≤31 s

Environmental Conditions

Working temperature	-40 °F to 180 °F (-40 °C to 82 °C)			
Storage temperature	-40 °F to 230 °F (-40 °C to 110 °C)			
Media temperature	Silicon oil filling: -40 °F to 248 °F (-40 °C to 120 °C)			
Working humidity	5-100% RH at 104 °F			
Protection class	IP66			

Power Supply

Standard/flame proof	10.5-55 VDC			
HART protocol	16.5-55 VDC, communication load resistance 250 Ω			
Load resistance	0-2119 Ω for working condition, 250- 600 Ω for HART protocol			
Transmission distance	<1000 m			
Power consumption	≤500 mW at 24 VDC, 20.8 mA			

Measuring Range and Limit

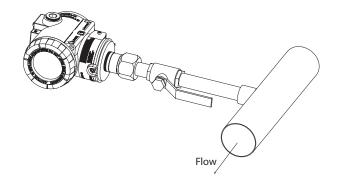
Nominal Value	Smallest Calibrated Span	Lower Range Limit (LRL)	Upper Range Limit (URL)	Overload Limit
5.8 psi	8 in.WC	-14.5 psi	5.8 psi	145 psig
36 psi	2 psi	-14.5 psi	36 psi	580 psig
145 psi	7.25 psi	-14.5 psi	145 psi	870 psig
435 psi	22.25 psi	-14.5 psi	435 psi	2175 psig
1450 psi	72.5 psi	-14.5 psi	1450 psi	2900 psig
5800 psi	725 psi	-14.5 psi	5801 psi	11600 psig



Installation

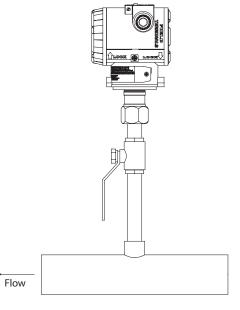
Mounting in liquid applications

- Place taps to the side of the line.
- Mount beside or below the taps.
- Mount the transmitter so the drain/vent valves are oriented upward.



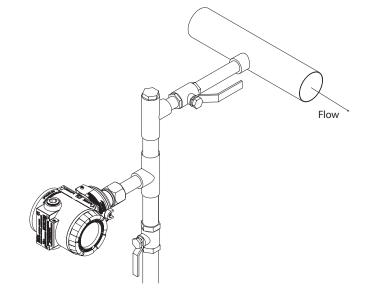
Mounting in gas applications

- Place taps in the top or side of the line
- Mount beside or above the taps



Mounting in steam applications

- Place taps to the side of the line.
- Mount beside or below the taps.
- Fill impulse lines with water.





Model Chart

Example	Tek-Bar 3120B-G	3	WP	1	нс	1	BA	Tek-Bar 3120B-G-3-WP-1-HC-1-BA
Series	Tek-Bar 3120B-G							Smart Gauge Pressure Transmitter
		1						0 to 5.8 psig (40:1 Turndown, Adj. Range: -14.5 to 5.8 psig)
		2						0-36 psig (40:1 Turndown, Adj. Range: -14.5 to 36 psig)
Range Options		3						0-145 psig (40:1 Turndown, Adj. Range: -14.5 to 145 psig)
Range Options		4						0-435 psig (40:1 Turndown, Adj. Range: -14.5 to 435 psig)
		5						0-1450 psig (40:1 Turndown, Adj. Range: -14.5 to 1450 psig)
		6						0-5800 psig (8:1 Turndown, Adj. Range: -14.5 to 5800 psig)
Approval Rating			WP					General Purpose NEMA 4X/IP66
			AT					ATEX
				1				1⁄2" NPT Male
Process Connections				Х				Diaphragm Seal
Diaphragm Material					НС			Hastelloy C
Electrical Connections						1		1/2" NPT Female
							СС	Custom Calibration with 5 point Calibration Certificate
Options							FC	Factory Configuration, No Certificate
							BA	Stainless Steel Bracket (Angle type) with SST Bolts
							TAG	Custom Etching of the Name Plate (Must specify on P.O.)

Popular Models

Model Number	Description
3120B-G-1-WP-1-HC-1	GP Pressure Transmitter, 0-5.8 psig, LCD
3120B-G-2-WP-1-HC-1	GP Pressure Transmitter, 0-36 psig, LCD
3120B-G-3-WP-1-HC-1	GP Pressure Transmitter, 0-145 psig, LCD
3120B-G-4-WP-1-HC-1	GP Pressure Transmitter, 0-435 psig, LCD
3120B-G-5-WP-1-HC-1	GP Pressure Transmitter, 0-1450 psig, LCD
3120B-G-6-WP-1-HC-1	GP Pressure Transmitter, 0-5800 psig, LCD

Customer Service and Support



Tek-Trol is a fully owned subsidiary of TEKMATION LLC. We offer our customers a comprehensive range of products and solutions for process, power, and oil and gas industries. Tek-Trol provides process measurement and control products for Flow, Level, Temperature, and Pressure Measurement, Control Valves and Analyzer systems. We are present in 15 locations globally and are known for our knowledge, innovative solutions, reliable products, and global presence.

Tek-Trol LLC

796 Tek Drive Crystal Lake, IL 60014 USA Tel: +1 847 857 6076, +1 847 655 7428 Fax: +1 847 655 6147 Email: tektrol@tek-trol.com www.tek-trol.com