



Contents

| 1. | Introduction | 3 |
|----|---------------------------------------|---|
| | 1.1 General information for the users | 3 |
| | 1.2 Manufacturer Warranty | 3 |
| 2. | Product Description | 4 |
| | 2.1 General | 4 |
| | 2.2 Main Features and Functions | 4 |
| | 2.3 Label Description | 4 |
| | 2.4 Product Number | 4 |
| | 2.5 Product Specification | 5 |
| | 2.6 Parts and Assembly | 5 |
| | 2.7 Dimension – YT-850 | 6 |
| | 2.8 Dimension –Bracket | 6 |
| 3. | Installation | 7 |
| | 3.1 Safety | 7 |
| | 3.2 YT-850 Installation | 7 |
| 4. | Connection- Power | 7 |
| | 4.1 Mechanical Type (2 SPDT) | 7 |
| | 4.2 Proximity Type (NPN Sensor) | 8 |
| 5. | Adjustment | 8 |
| | 5.1 Upper Switch Adjustment | 8 |
| | 5.2 Lower Switch Adjustment | 8 |



1. Introduction

1.1 General Information for the users

Thank you for purchasing Young Tech Co., Ltd products. Each product has been fully inspected after its production to offer you the highest quality and reliable performance. Please read the product manual carefully prior to installing and commission the product.

- For the safety, it is important to follow the instructions in the manual. Young Tech Co., Ltd will not be responsible for any damages caused by user's negligence.
- > The manual should be provided to the end-user.
- Any modifications or repairs to the product may only be performed if expressed in this manual.
- ➤ The manual can be altered or revised without any prior notice. Any changes in product's specification, design, and/or any components may not be printed immediately but until the following revision of the manual.
- > The manual should not be duplicated or reproduced for any purpose without prior approval from Young Tech Co., Ltd, Gimpo-si, South Korea.

1.2 Manufacturer Warranty

- For the safety, it is important to follow the instructions in the manual. Manufacturer will not be responsible for any damages caused by user's negligence.
- Manufacturer will not be responsible for any damages or accidents as a result of any alteration or modification of the product and its parts. If any alteration or modifications are necessary, please contact Young Tech Co., Ltd directly.
- Manufacturer warrants the product from the date of original purchase of the product for eighteen (18) months, except as otherwise stated.
- Manufacturer warranty will not cover products that have been subjected to abuse, accidents, alterations, modifications, tampering, negligence, misuse, faulty installation, lack of reasonable care, repair or service in any way that is not contemplated in the documentation for the product, or if the model or serial number has been altered, tampered with, defaced or removed; damages that occurs in shipment, due to act of God, failure due to power surge, or cosmetic damage. Improper or incorrectly performed maintenance will void this limited warranty.
- For detailed warranty information, please contact Young Tech Co., Ltd South Korea.



3 YT-850 series

2. Product Description

2.1 General

Limit switch box, YT-850 series, monitors and transmits the valve position <open / close> at the specific point.

2.2 Main Features and Functions

- Can be used for general / non-explosion / weather-proof environment.
- > Economical price and long product life time.

2.3 Label Description

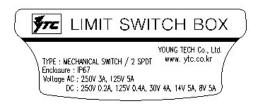


Fig. 1: YT-850 Body Label

A. Type:B. Enclosure.:C. Voltage:

Indicates the type of the switch Indicates protection grade Indicates allowable voltage

2.4 Product Number

| | YT-850 1 2 3 | | | | |
|---|-----------------|------------------|--|--|--|
| 1 | Switch Type | M P | Mechanical Proximity | | |
| 2 | Connection Type | 1 3 4 | NPT 1/2 PF 1/2 M20 | | |
| 3 | Bracket Type | 1 2 3 4 | ST-1 (30 x 80 x H20) ST-2 (30 x 80 x H30) ST-3 (30 x 130 x H30) ST-4 (30 x 130 x H50) | | |

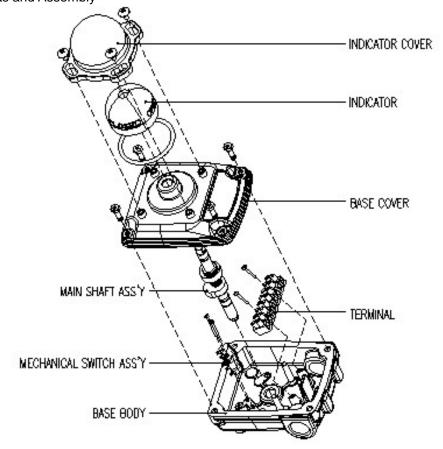


2.5 Product Specification

| Model | YT-850M | YT-850P | |
|----------------------|-------------------------------|-------------------------|--|
| Switching Type | Mechanical Switch x 2 | Proximity Sensor x 2 | |
| | AC : 250V 3A | | |
| | 125V 5A | DC : 12 ~ 24V | |
| Switch Rating | DC: 250V 0.2A | (Operating voltage : DC | |
| | 125V 0.4A | 10~30V) | |
| | 30V 4A | | |
| Enclosure Protection | Weather proof, IP67 | | |
| Ambient Temperature | -20 ~ 80°C | | |
| Conduit Entry | NPT 1/2, PF 1/2, M20 | | |
| Terminal | 8 points | | |
| Mounting Bracket | NAMUR VDI / VDE 3845, ISO5211 | | |
| Material | Aluminum Diecasting | | |
| Weight | 880g (1.94 lb) | | |

2.6 Parts and Assembly

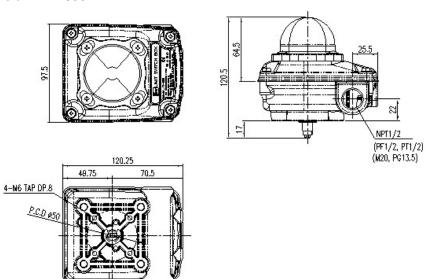
5



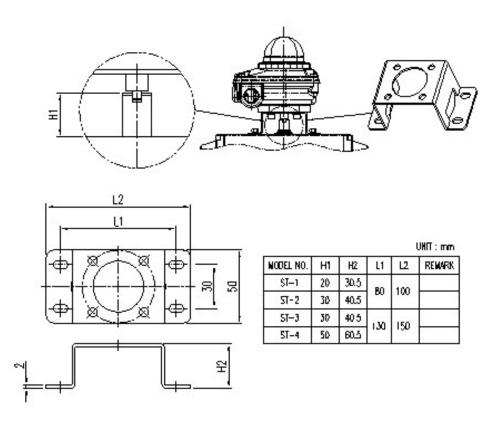


YT-850 series

2.7 Dimension – YT-850



2.8 Dimension - Bracket





3. Installation

3.1 Safety

When installing a unit, please ensure to read and follow safety instructions.

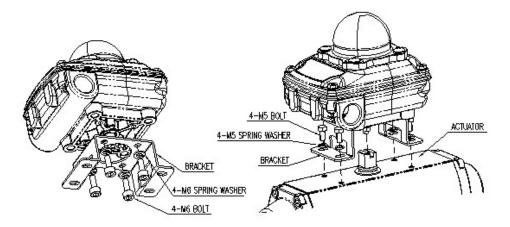
Check unit's specification and ensure to use as specified.



- > Use bypass valve or other supportive equipment to avoid entire system "shut down".
- YT-850 series is not designed for explosion area.
- Make sure all input and supply pressure to valve, actuator, and other related devices must be turned off.

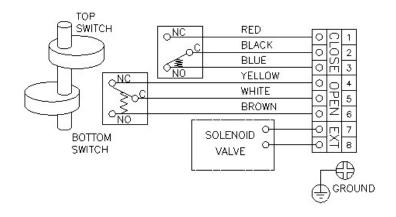
3.2 YT-850 Installation

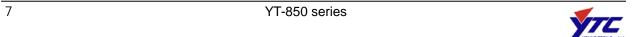
- 1. Assemble limit switch box body with the bracket provided.
- 2. Align the main shaft of the limit switch box with the stem of the actuator. After the alignment, tighten the bracket onto the actuator.



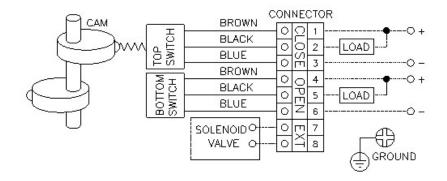
4. Connection - Power

4.1 Mechanical Type (2 SPDT)





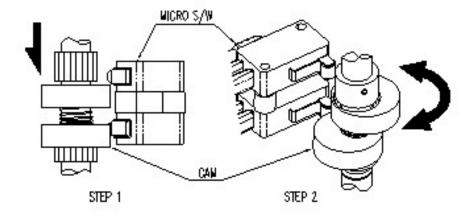
4.2 Proximity Type (NPN Sensor – PNP is also available, please contact YTC)



5. Adjustment

5.1 Upper Switch Adjustment

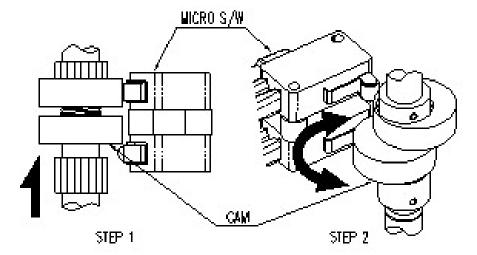
Push down upper switch and turn right or left to required position



5.2 Lower Switch Adjustment

8

Pull up lower switch and turn right or left to required position.



YT-850 series



Copyright © Young Tech Co., Ltd. All Rights Reserved.